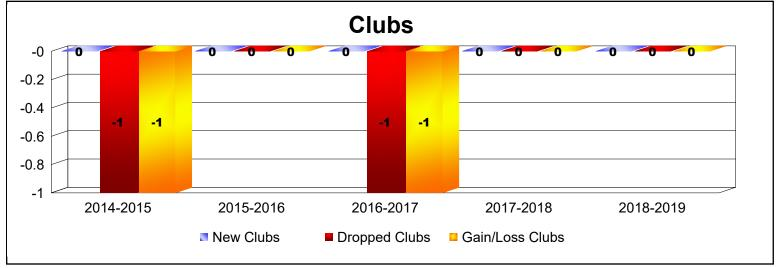
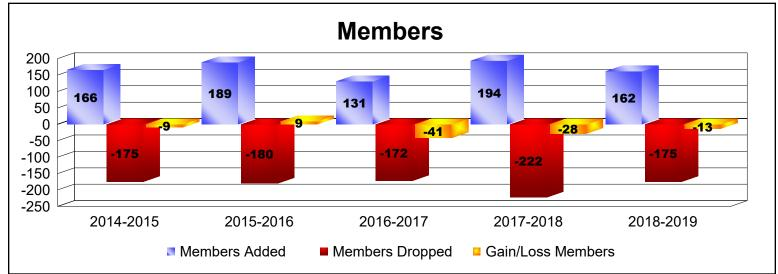
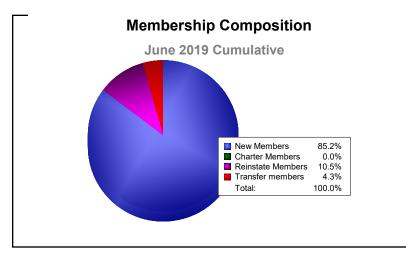
District A 3

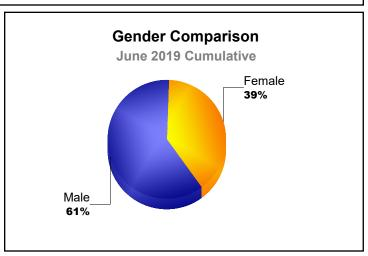
As of June 2019 Cumulative

Year	New Clubs	Dropped Clubs	Gain/ Loss Clubs	New Members	Charter Members	Reinstate Members	Transfer Members	Total Member Added	Total Members Dropped	Gain/ Loss Members
2014-2015	0	-1	-1	133	0	12	21	166	-175	-9
2015-2016	0	0	0	153	2	8	26	189	-180	9
2016-2017	0	-1	-1	105	1	9	16	131	-172	-41
2017-2018	0	0	0	168	4	9	13	194	-222	-28
2018-2019	0	0	0	138	0	17	7	162	-175	-13
Average	0	0	0	139	1	11	17	168	-185	-16









MBR0065 Page 1 of 1 10/23/2019 1:29:18PM